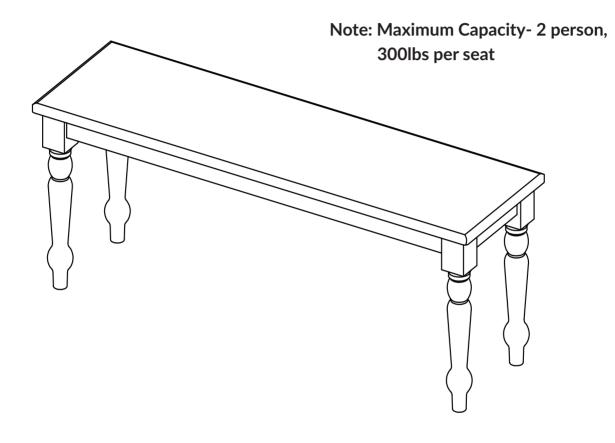


#### **Boraam Industries**

**ASSEMBLY INSTRUCTIONS** 

SKU: 36569 I CAROLINA BENCH



08/2023



Have questions about assembling your item?



Items or parts damaged?



Missing a part?

We're here to help! (Monday-Friday from 9am-5pm CST)



847-949-6300 877-267-2261



customerservice@ boraamindustries.com

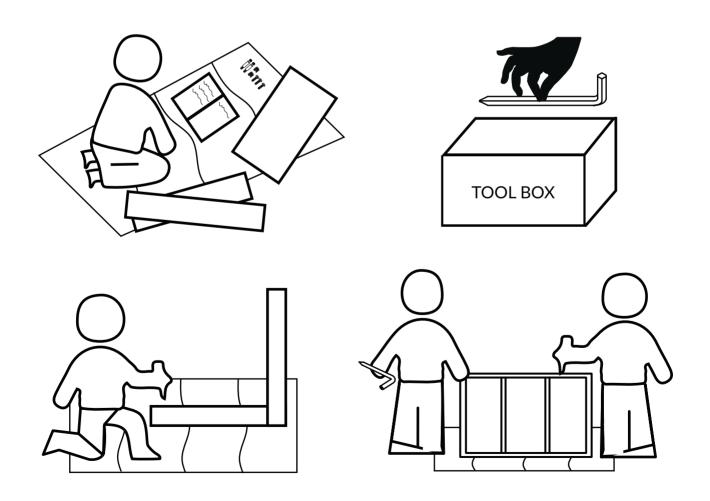


www.boraamindustries.com

Page 1 of 06

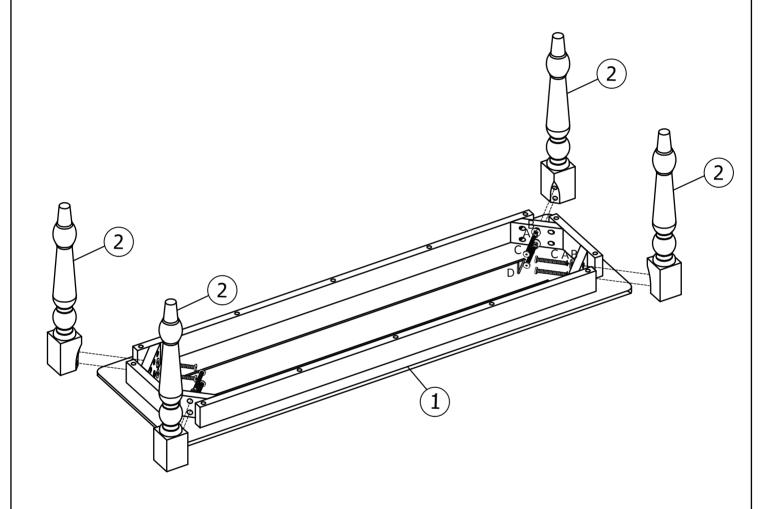
### **Assembly And Care**

- All required tools for assembly are included unless noted.
- Locate and inspect all parts for missing items or damage prior to assembly.
- Do not dispose of packing materials until assembly is completed.
- Assemble item on a soft, clean surface to prevent damage to the item.
- Proper assembly requires 2 people.

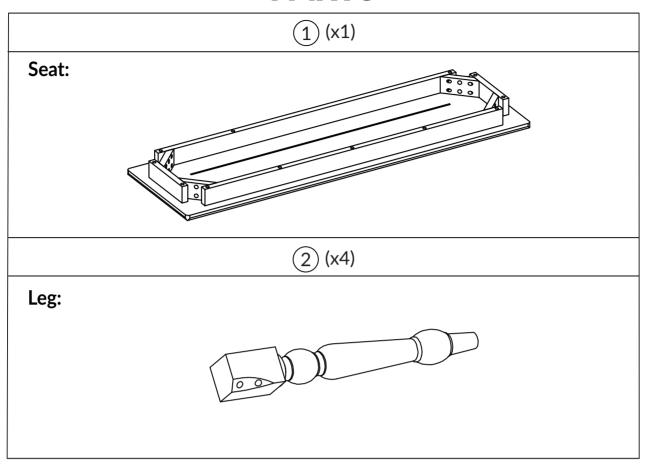


847-949-6300 | 877-267-2261 | customerservice@boraamindustries.com

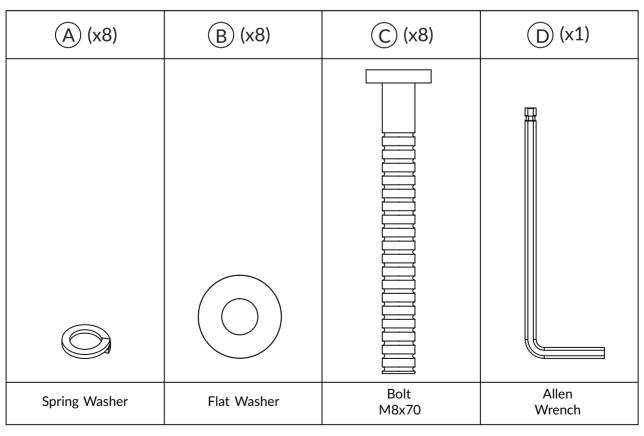
# **Assembly Overview**



#### **PARTS**

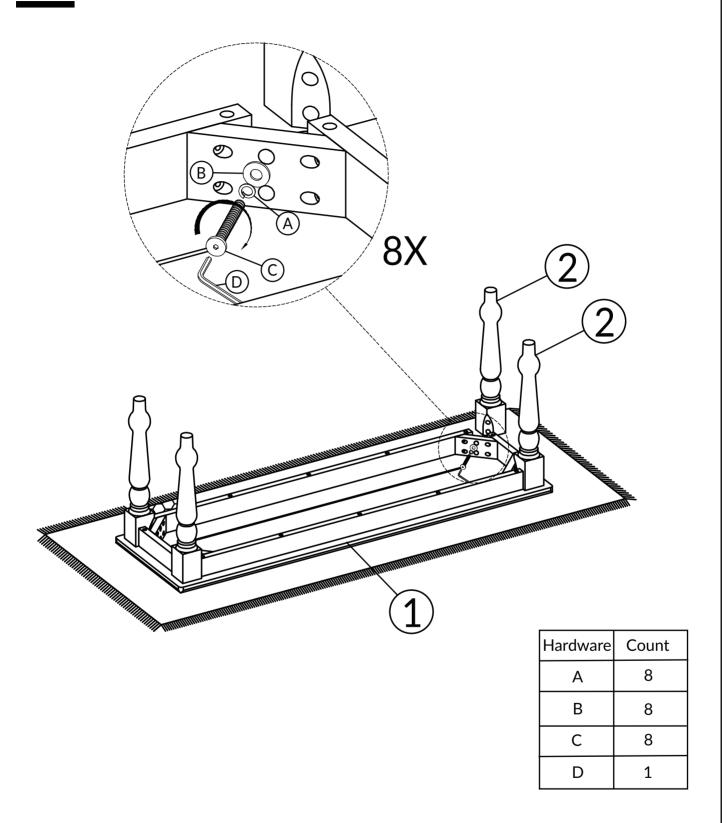


#### **HARDWARE**



847-949-6300 I 877-267-2261 I customerservice@boraamindustries.com

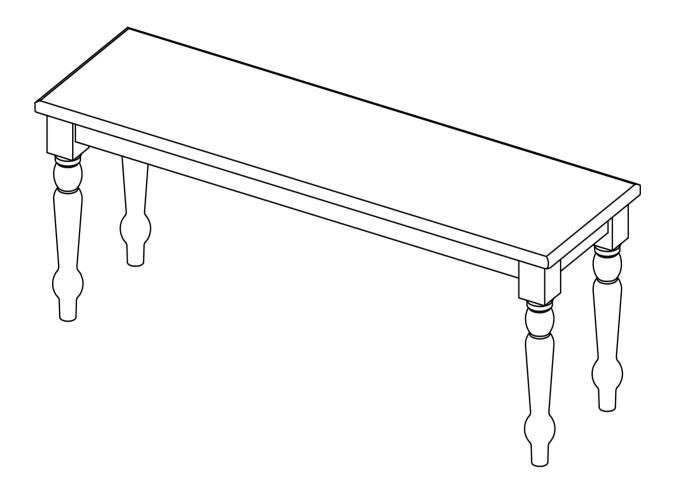
## 01



TIGHTEN BOLT COMPLETELY.

847-949-6300 I 877-267-2261 I customerservice@boraamindustries.com

Note: Maximum Capacity- 2 person, 300lbs per seat



BE SURE TO CHECK ALL BOLTS ARE SECURELY TIGHTENED PRIOR TO USE.