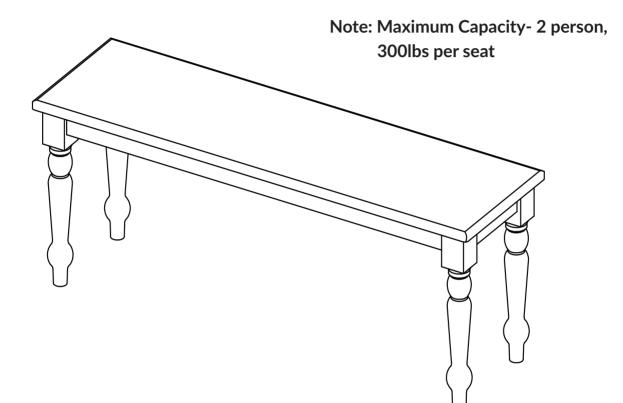


## **Boraam Industries**

ASSEMBLY INSTRUCTIONS

## SKU: 36369 I FARMHOUSE BENCH



#### 08/2023



Have questions about assembling your item?

Items or parts damaged?



Missing a part?

### We're here to help! (Monday-Friday from 9am-5pm CST)



847-949-6300 877-267-2261



customerservice@ boraamindustries.com



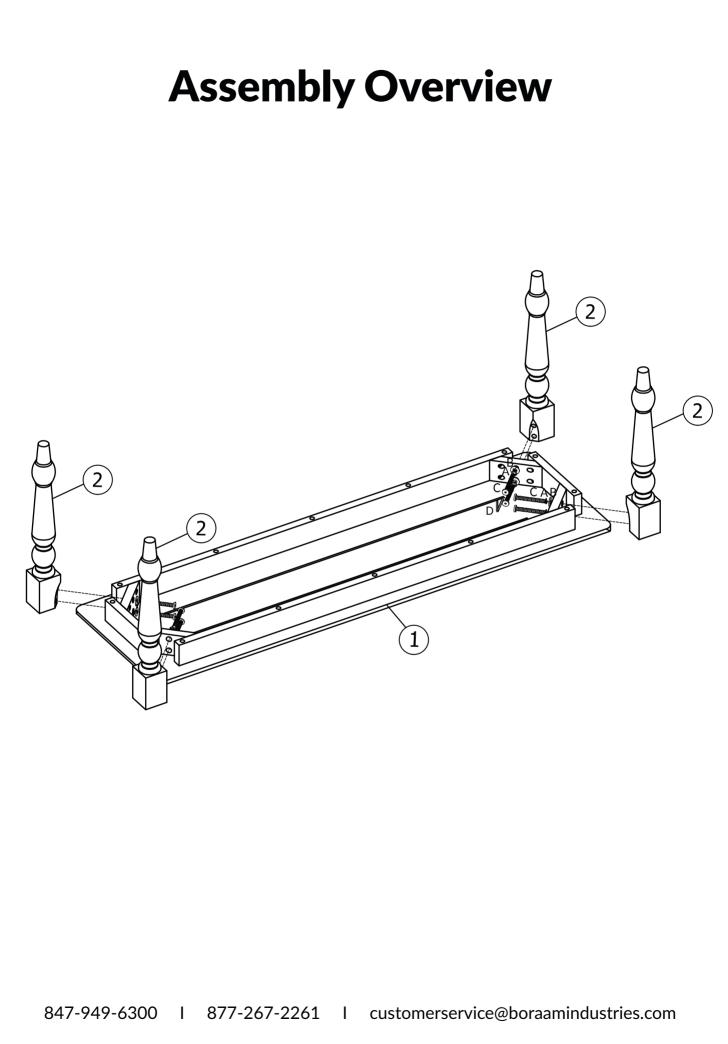
www.boraamindustries.com

Page 1 of 06

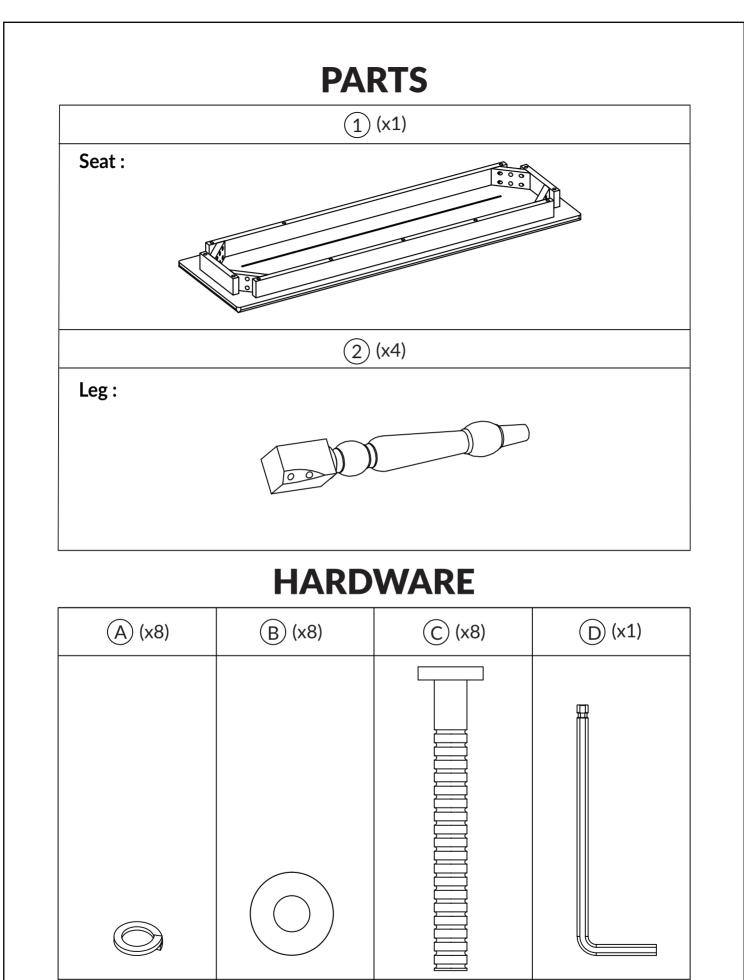
# **Assembly And Care**

- All required tools for assembly are included unless noted.
- Locate and inspect all parts for missing items or damage prior to assembly.
- Do not dispose of packing materials until assembly is completed.
- Assemble item on a soft, clean surface to prevent damage to the item.
- Proper assembly requires 2 people.





Page 3 of 06



Spring WasherFlat WasherBolt<br/>M8x70Allen<br/>Wrench847-949-6300I877-267-2261Icustomerservice@boraamindustries.com

Page 4 of 06

	Hardware	Count
	Α	8
	В	8
	С	8
	D	1
TIGHTEN BOLT COMPLETELY. 847-949-6300   877-267-2261   customerservice@boraamindustries.com Page 5 of 06		

Note: Maximum Capacity- 2 person, 300lbs per seat



Page 6 of 06